

27 <b>MAV</b>	UVW	EMPTY HITCH	GVWR	LENGTH	HEIGHT	CAPACITY
13' 6" GARAGE	6,835	1,200	10,995	32' 3"	12' 2"	<mark>90</mark> 74 37


**MAV** 






0 0









	Latin Jiki J						
30 <b>G</b> 20'7" GARAGE	UVW <sup>:</sup> 8,800	емртү нітсн <sup>,</sup> 1,350	gvwr 13,000	length <sup>:</sup> 34' 10"	HEIGHT 12' 4"	CAPACITY 96 76 37	



GVWR

6,897 1,266 13,000 28'10" 12'4" 96 74 39

LENGTH<sup>‡</sup> HEIGHT

CAPACITY

EMPTY

**HITCH**<sup>†</sup>

UVW

16' 6" GARAGE

23**G** 

15' GARAGE



11' GARAGE

21 <b>G</b>	UVW	EMPTY HITCH <sup>†</sup>	GVWR	LENGTH	HEIGHT	CAPACITY	
14' GARAGE	6,400	920	11,000	27' 2"	12' 4"	<mark>96</mark> 74 39	





8,700 1,500 13,000 33'11" 12'4" 96 37 39 37\*

\* 1/2 BATH DOUBLES AS BLACK/GREY



### **G-CLASS FIFTH WHEELS**





# **R-40**

TRIPLE INSULATED GARAGE FLOOR EXCLUSIVE!



#### PET FRIENDLY



**FUEL STATION** 

60 GAL FOR 325G, 355G





SOFT CLOSE DOORS & DRAWERS

#### SUNKEN SHOWER/TUB 6.5 FT INTERIOR HEIGHT

# <sup>D</sup>jockford fosgate.



### **STAGE 1 PACKAGE (STANDARD)**

INTERIOR

#### - 10" Powered Interior Subwoofer - Rockford Fosgate Source Unit (App Controllable)

- 6.5" 3-Way Interior Speakers

EXTERIOR

- 6.5" 2-Way Element Ready™ Speakers



### INTERIOR

**STAGE 2 UPGRADE (OPTIONAL)** 

- 10" Powered Interior Subwoofer
- Six 6.5" 2-Way Interior Speakers

- Rockford Fosgate Source Unit (App Controllable) EXTERIOR

#### - 10" Exterior Subwoofer

- Two 6.5" Color Optix™ 2-Way Speakers
- 400 Watt 4-Channel Amplifier
- Rockford Fosgate Source Unit (App Controllable)

SILVER MAPLE DECOR



(AVAILABLE ON ALL MOMENTUM FLOORPLANS)

## ADD THE OPTIONAL





2000W Inverter

#### MORE OPTIONS:

**3 SEASON DOOR WITH** SLIDING WINDOWS

REAR ALUMINUM DECK SYSTEM WITH REAR POWER AWNING

ROCKFORD FOSGATE SPEAKER **UPGRADE + EXTERIOR SUBS** 

AND MANY MORE ...

## SOLAR PACKAGE





50 AMP Controller (2) 330W Solar Panel

Because of our commitment to continuous product improvement, Grand Design Recreational Vehicles reserves the right to change components, standards, options, specifications, and materials without notice and at any time. Photos may show optional equipment which may not be included in the standard purchase price of the featured unit. Be sure to review current product details with your local dealer before purchasing.

#### STANDARD FEATURES





When it comes to suspension performance, it's all about suspension travel. Increased travel means smoother towing, improved towability and better protection from damaging road shock.









We combine high efficiency AC's and an energy management system to achieve the perfect balance of efficiency and power!

Add an Optional 3rd AC for Maximum Cooling Power!



### 17.5" All-Steel H-Rated Tires


Chip Guard: Protects from chips or cuts

Scrub Guard:

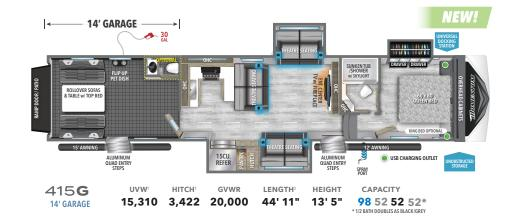
Minimize wear from starts, stops, tight turns and curb impacts

75mph Speed Rated

4,805 lb. Load Rating Each







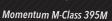
"Our Momentum 395M Toy Hauler is our home on wheels. We are impressed every day with the quality and the workmanship that has been put into our Grand Design. Our floorplan meets our needs and has more than exceeded our expectations for full-time living." - Campoholics

PET FRIENDLY

6 POINT

HYDRAULIC LEVELING











WALL-MOUNTED

**GARAGE LIGHT STRIPS** 



ONEControl<sup>™</sup> is a touchscreen panel that allows you to operate and monitor many of the Momentum's functions. Go wireless by downloading the FREE OneControl App on your mobile devices.

#### **HIGHLIGHTED OPTIONS**





NEN





(2) 330W Solar Panel

50 AMP Controller 2000W Inverter

SOFT CLOSE **DOORS & DRAWERS** 

HUGE 12V

REFRIGERATOR

20 CU. FT.







## STAGE 1 PACKAGE (STANDARD)

- 10" Powered Interior Subwoofer - Rockford Fosgate Source Unit (App Controllable)
- 6.5" 3-Way Interior Speakers
- 6.5″ 2-Way Element Ready™ Speakers

## **STAGE 2 UPGRADE (OPTIONAL)**

- 10" Powered Interior Subwoofer
- Six 6.5" 2-Way Interior Speakers Rockford Fosgate Source Unit (App Controllable)

- 10" Exterior Subwoofer
- Two 6.5" Color Optix™ 2-Way Speakers
- 400 Watt 4-Channel Amplifier
- Rockford Fosgate Source Unit (App Controllable)

**INDEPENDENT SUSPENSION** Increased travel means smoother towing, improved towability and better protection from damaging road shock.



STERLI


Upgrade to 8K axles with Disc Brakes to increase stopping power and give you the most carrying **AXLES** capacity in the industry!

21,000lbs on TRIPLE AXLES GVWR INCREASES TO: 18,000lbs on DOUBLE AXLES





**GRAY BASE - STERLING** 



GRAY BASE - ONYX









**RED ACCENT** 





**GRAY BASE ORANGE ACCENT** 

ir commitment to continuous product improvement, Grand Design Recreational Vehicles reserves the right to change components, standards, options, specifications, and materials without notice and at any time hotos may show optional equipment which may not be included in the standard purchase price of the featured unit. Be sure to review current product details with your local dealer before purchasing.

**BLUE ACCENT** 





#### STANDARD FEATURES

M-Class builds on the solid feature-set of G-Class FWs and adds the below:



#### Introducing the ALL NEW CHEF-INSPIRED KITCHEN FEATURING THE INSIGNIA RESIDENTIAL RANGE!

Free-Standing 3.7 CU FT Gas Range 4 Burner Cook Top with Cast Iron Grills Electronic Ignition Oven Digital Display and Interior Oven Light 42,500 BTU of Cooking Power

## INSIGNIA





Access your gear with the lift of a finger with this zero-gravity ramp door for your toy hauler or 5th wheel trailer.

No more hassle to lift a heavy, bulky door. The sleek design also gives your trailer a clean, sleek look with no hinges or extra hardware.




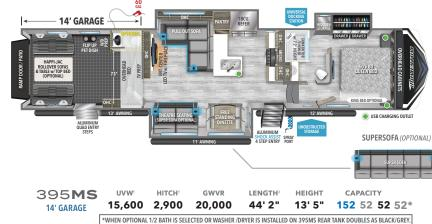
#### ENTRY STEPS WITH STRUT ASSIST



- Adjustable feet for stability on uneven terrain Eliminates bouncing in
- and out of your RV NEW! MORRyde Safe-T-Rail
- for more support

#### <sup>1</sup>Based on average weight <sup>1</sup>Hitch to rear





#### NEW & IMPROVED INCREASED BASEMENT STORAGE

ACCESS THE 3-WAY PASS-THROUGH COMPARTMENT FROM THE FRONT OF THE UNIT ABOVE THE GENERATOR DOOR.





1, V, I EA V

## **STAGE 2 UPGRADE (OPTIONAL)**

- 10" Powered Interior Subwoofer
- Six 6.5" 2-Way Interior Speakers Rockford Fosgate Source Unit (App Controllable)
- 10" Exterior Subwoofer
- Two 6.5" Color Optix™ 2-Way Speakers - 400 Watt 4-Channel Amplifier
- Rockford Fosgate Source Unit (App Controllable)









**ORANGE ACCENT** 



**RED ACCENT** 





GRAY BASE

STERLI

**BLUE ACCENT** 

#### STANDARD FEATURES

TH Models take the already impressive M-Class feature-set further with full-time centric floorplans and the additions below:



#### THE RUBBER PIN BOX

The MORryde pin box system utilizes a unique rubber shear spring to positively deal with rough towing and road shock.



#### Introducing the ALL NEW CHEF-INSPIRED KITCHEN FEATURING THE INSIGNIA RESIDENTIAL RANGE!

Free-Standing 3.7 CU FT Gas Range 4 Burner Cook Top with Cast Iron Grills Electronic Ignition Oven Digital Display and Interior Oven Light 42,500 BTU of Cooking Power

## INSIGNIA



- Solid Surface Counter Tops

- 3-Jet Shower Panel System

- Shower Wand

- Teak Bench Seat

#### NEWLY UPGRADED! BATHROOM W/ LUXURIOUS NEW SHOWER

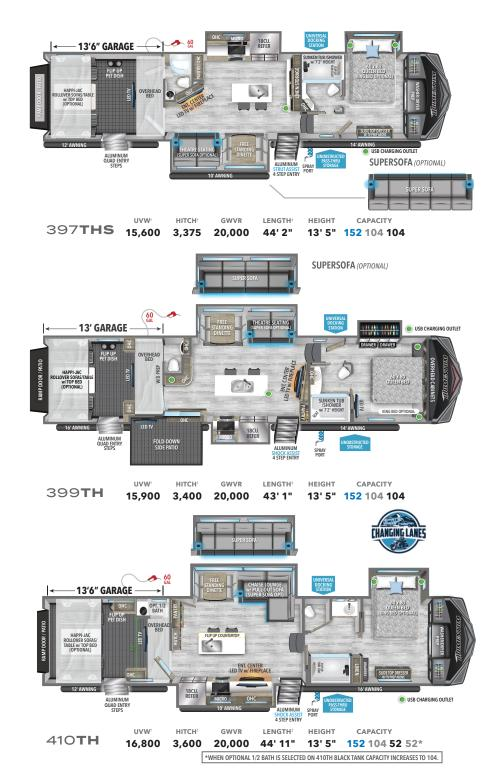
dip

EXCLUSIVE! DROP-FRAME SUPERCHASSIS



<sup>†</sup>Based on average weight <sup>‡</sup>Hitch to rear





## WE STRIVE FOR NOTHING LESS THAN CUSTOMERS FOR LIFE!



#### Thank you for taking the time to tour our coach.

## We would like to share what sets Grand Design RV apart from all other RV manufacturers and why this difference is important to you.

My close friends and I were part of an ownership team at a travel trailer, fifth wheel company that grew to become one of the largest RV manufacturers in the world. While proud of this accomplishment, it became difficult to stay in touch with customers, employees, and ultimately the quality of the final product. It became obvious, there was a better way.

In 2012 we started with a mission to build a better RV company. A company with a culture that desires a long-term, personal connection with customers, employees and dealers – that company became Grand Design RV. Our business model of doing the right thing has led us to many years of unparalleled growth.

At Grand Design we are customer centered and everything we do daily revolves around you. Our goal is simple – continue to lead the industry with quality, innovative products while striving to improve our customers' RV experience before, during and after their purchase. We strive for nothing less than customers for life and I would be honored to personally welcome you to the Grand Design family.

Warmest Regards,

President / CEO / Co-Founder

## QUALITY IS NOT AN OPTION, IT'S A HABIT!

Since day one dealers have reported their satisfaction levels confidentially regarding reliability and quality, parts, warranty and sales and rated us among the highest-rated RV manufacturers for <u>EVERY</u> one of our product lines, <u>EVERY</u> year.



#### LONG TERM VALUE

Everything we do at our company is designed to build long-term value in what we offer our customers, "More features and superior value for your dollar."

#### **CUSTOMER CENTERED**

Our focus, from the very first day we opened our doors, revolves around our customers. Your satisfaction is our future. GDRV4Life!

#### **STAYING CONNECTED**

Magic happens when the CEO and Senior Management actively work with the production facilities to help build the team and develop products.

#### **EXPERIENCED WORKFORCE**

Our local workforce has been hand-picked and has an excellent reputation for second-to-none industry craftsmanship.

#### **RAISING THE QUALITY BAR**

We put every Grand Design RV through a series of quality inspection gates during the manufacturing process. Once completed, the unit undergoes a comprehensive "final finish" inspection. At this point, most manufacturers ship their coaches to the dealer for retail sale. We aren't most manufacturers. Every one of our coaches is moved to a PDI (Pre-Delivery Inspection) area where they are put through a rigorous 300+ point inspection checklist. It is only after this PDI that we certify a unit ready to ship to our dealers.



#### **SUPERIOR SERVICE**

Anything built by humans that travels down the open road is subject to issues. It's how those issues are addressed that makes Grand Design so special to our owners. Visit the independent owners page on Facebook (Grand Design RV Owners) and see for yourself. We take care of our customers after the sale. An informed customer will be a Grand Design customer!

#### **CLASS LEADING WARRANTY**

We back every one of our coaches with a 3-year limited structural warranty.

REV 08.18.23

